





SOLID SKILLS FOR PERFECT PROCESSING





accord 50 fx



THE LONGEST EXPERIENCE IN SOLID WOOD MACHINING





accord 25 fxm accord 40 fxm accord 42 fxm accord 50 fxm



6

ACCORD 25 FX/FXM

8 ACCORD 40 FX/FXM

10 ACCORD 42 FX/FXM

12 ACCORD 50 FX/FXM

14 ACCORD WD

PRECISION



Perfect finish quality

The architecture with fixed table and mobile gantry structure, consisting of a sturdy construction equipped with front and rear sliding guides, ensures maximum accuracy and finish quality over the entire work area.

STRENGHT



Heavy duty profiling The PRISMA machining heads with 5 interpolating axes are designed for the processing of solid wood. The ideal solution for windows, doors and stairs.

RAPIDITY



Very high productivity New combined TWIN machining head with 3 and 5 independent axes. The alternate use of the two routing units reduces the cycle time: while one unit is working, the other performs the tool change in masked time.

FLEXIBILITY



Rapid and precise set-up The MATIC bars worktable with direct transmission system and independent drive units, assures the complete set-up in seconds.

Simple and quick replacement of clamps and suction cups through the exclusive rapid locking device.

Reliable technology

The SCM aluminium multi-function worktable guarantees perfect lasting planarity.

The direct integrated vacuum system allows the optimum work-piece hold down and the T-grooves are ideal for fitting of any type of mechanical locking equipment.

INNOVATION



Totally automatic State of the art processes to guarantee the best production standards, such as work-piece loading and unloading systems, which enable the machine to work independently, without the continuous supervision of the operator.

Best-in-class performance

The integrated IoT platform displays, analyses and monitors all data received from connected machines. Data becomes useful information to increase machine productivity, reducing maintenance operations and cutting energy costs.







Ergonomic

The PRO-SPEED safety system with photocells and bumper protections, combines the safe access to the worktable and the maximum speed during machining.


42

Software

52 Technical data



TECHNOLOGICAL ADVANTAGES





Multi-function worktable suitable for any need of referencing and

locking.

Bars worktable

configurable with clamps and suction cups, ideal for the processing of solid wood.



Chain tool store with 32 positions anchored to the mobile gantry structure, developed for managing heavy and large tools. Maximum operator safety thanks to the compact bumper protections.







TECHNOLOGICAL ADVANTAGES





Bars worktable configurable with clamps and suction cups, ideal for the processing of solid wood. Multi-function worktable suitable for any need of referencing and locking.

Maximum operator safety thanks to the compact bumper protections.





PRISMA machining head with 5 axes electrospindle.





Additional BRC working unit with independent vertical axis.



Total lack of vibrations even at high speed with the mobile gantry structure moved by a double motor.



TECHNOLOGICAL ADVANTAGES







Total lack of vibrations even at high speed with the mobile gantry structure moved by a double motor.

Maximum operator safety thanks to the compact bumper protections.



TECHNOLOGICAL ADVANTAGES





Bars worktable configurable with clamps and suction cups, ideal for the processing of solid wood. Multi-function worktable suitable for any need of referencing and locking. *Maximum operator safety* thanks to the compact bumper protections.






PRISMA machining head with 5 axes electrospindle.



Total lack of vibrations even at high speed with the mobile gantry structure moved by a double motor.



TECHNOLOGICAL ADVANTAGES







PRISMA machining head with 5 axes electrospindle.



Additional BRC working unit with independent vertical axis.



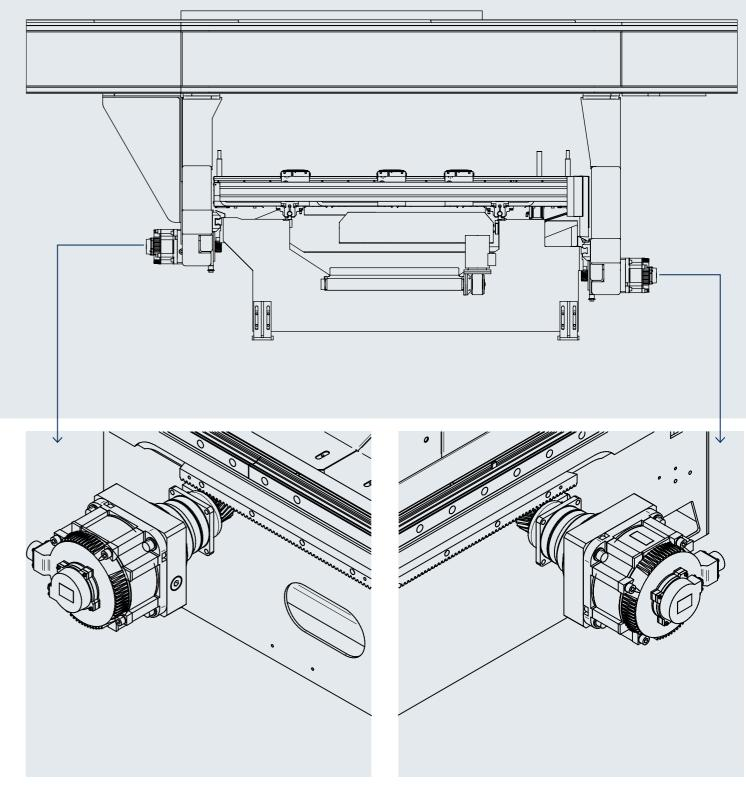
Total lack of vibrations even at high speed with the mobile gantry structure moved by a double motor.



ARCHITECTURE

MOBILE GANTRY STRUCTURE

The machines of *accord* series are designed with a sturdy and highly ribbed mobile gantry structure that ensures maximum finish quality, accuracy and productivity.

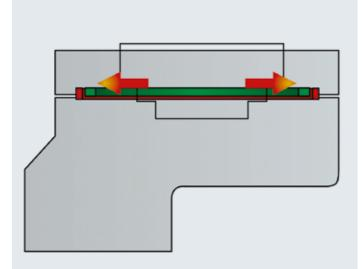


Double rack-and-pinion and **twin motors** to guarantee fast movements and maximum precision by means of the X-axis sliding with gantry system.





Heavy duty profiling, maximum flexibility and best finish quality thanks to the PRISMA machining heads with 5 interpolating axes.



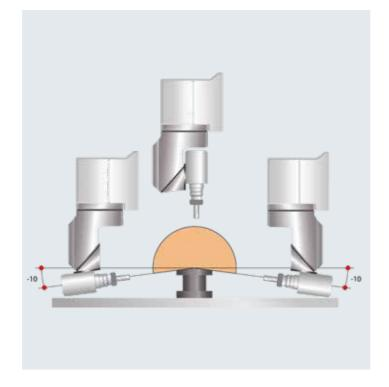
The TTS (Total Torque System), unique to SCM, **mechanically locks the rotating axis in vertical position**, increasing system stiffness.

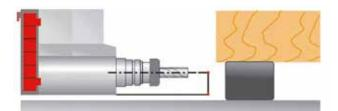






The geometry of PRISMA machining heads allows them to operate at **angles of up to 10°** below the work-piece supporting surface.





Reduced maintenance and maximum flexibility with the BEL.TECH technology (Belt Technology system), the belt transmission system which eliminates vibration and heat from tools to the motor. This particular geometrical configuration enables to work on horizontal axis in reduced space.



Guaranteed accuracy of the 5-axis with the RTCP setting (Rotation Tool Center Point system) that automatically re-adjust the machining head parameters through a self-calibration system and a software function available on the machine, developed by SCM.





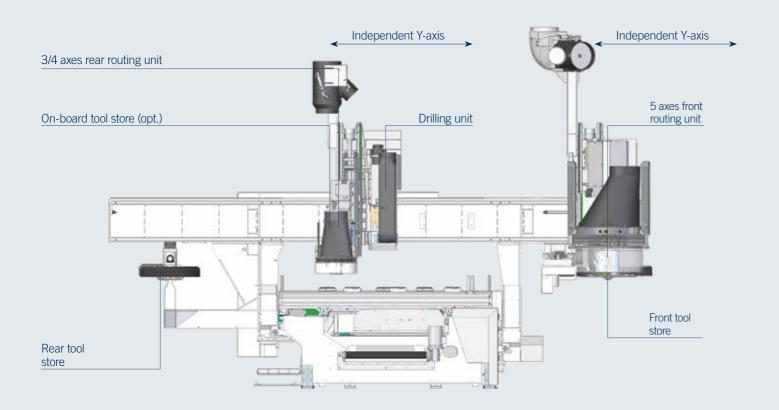


TWIN MACHINING HEAD

Very high productivity thanks to the new combined machining head with 3 and 5 independent axes.

The alternate use of the two routing units reduces the cycle time: while one unit is working, the other performs the tool change in masked time.












The traditional solution with sturdy carriage directly fitted to the vertical guides. Wide range of high power electrospindles to use large dimensioned tools and double-profile tools.



Syncron electronic copying device



This device ensures milling of the top surface of the work-piece at constant-depth through the synchronised movement of the Z-axis.

It is essential to hold down small work-pieces.



DRILLING UNIT

Optimum solution to any drilling needs thanks to the wide range of modules, equipped with independent vertical and horizontal spindles.





RO.AX SPINDLE

Zero play during machining with the new RO.AX technology (RotoAxial spindle technology), the most efficient spindle on the market with rotation speeds up to 8000 rpm.



A dedicated saw-blade unit is available for cuttings, either in fixed position or with 0-90° adjustable angle.

CLEANING SYSTEM

1000

Maximum cleaning of the machine and the working environment due to the double coaxial dust extraction hood that allows the suction of shavings and sawdust in any condition of use.



The inner hood is used for routing with the tool in vertical position, due to its reduced dimensions.







The outer hood is used during 5 axes routing operations, as it has adequate dimensions to cover all tool movements.

Wanty Ny / Upp



The coaxial deflector is particularly useful during machining with tools in vertical position and heavy stock removal. It is automatically directed towards dust extraction inlets.

(Ascm

TOOL STORES

TRC 48 or 32 positions Chain tool store anchored to the mobile gantry structure, developed for managing heavy and large tools, ideal for the processing of solid wood.





RAPID 12 ON-BOARD 12 positions

FFFFFFF

Ţ

Circular tool store located on the machining head, it allows the tool Maximum efficiency with the side tool store positioned on the right side of the worktable.

MACH 5

In only five seconds, it replaces the tool drastically reducing down-times.



RAPID 24 or 16 positions


Circular tool store anchored to the mobile gantry structure, to have the most tools available.



TR 12 12 positions



BARS WORKTABLE





Easy and ergonomic work-pieces loading and unloading, automatic movement of the parts to the machining zone avoiding any type of collision, thanks to **worktable total management**. Cleaning is carried out by using **blowing systems** that remove shavings both from the sliding area and the work-piece supporting surface.






Bars and bases are moved using a rack-and-pinion **direct transmission system** and have **independent drive units.**



Locking clamps with 145 mm height (H145) to process elements of different thickness by using double-profile tools, from 60 to 120 mm, without any need of manual adjustments.



Simple and quick replacement of clamps and suction cups by pressing a button, through the exclusive rapid locking device.









BARS WORKTABLE










Maximum freedom of use with the manual action worktable: the pneumatic locking of clamps or suction cups can be used on each movable bar, for machining elements having different shape and size.







Wide range of accessories that ensures an optimal work-piece locking to always reach the best finish quality even with heavy stock removal.



MULTI-FUNCTION WORKTABLE











MULTI-FUNCTION WORKTABLE

2

The SCM aluminium worktable guarantees best reliability. Characterized by a perfect lasting planarity, it is not subject to


warping due to changes in ambient factors such as temperature



The vacuum system is formed directly within the extruded aluminium parts and distributed on a grid of holes spaced at 120 mm on the whole surface of the worktable.

101







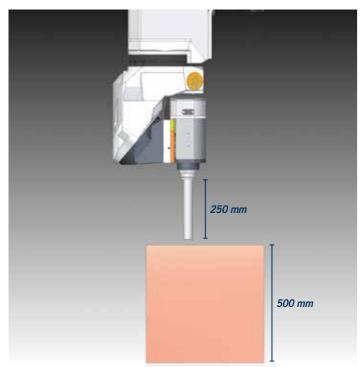
On the entire surface of the worktable there are T-grooves that allow the firm locking of any additional equipment not supplied by SCM.

It is possible to configure the worktable with different types adding or removing them easily, depending on the type and geometry of the pieces to be fixed. The laser pointer helps the operator to quickly reach the correct set-up.



500 MM WORKING HEIGHT ACCORD 50 FX/FXM


The sturdy machine's structure and the architecture of the machining unit enable the tool to **move freely around parts of complex shape**, and perform three-dimensional machining with high precision and maximum finish quality.



Large working volume thanks to the increased Z-axis stroke allowing the machining of work-pieces up to 500 mm in height, using large dimensioned tools.



12












55



AUTOMATIC LOADING AND UNLOADING SYSTEM ACCORD WD



Several elements of different length can be positioned on the loading table. When the operator loads the element, its dimensions (length, width, thickness) are checked with an optical laser.




For increased productivity, two elements can always be machined at the same time on the half-worktable.



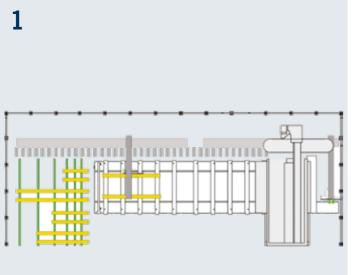
Short elements are loaded automatically and locked with a single clamp.



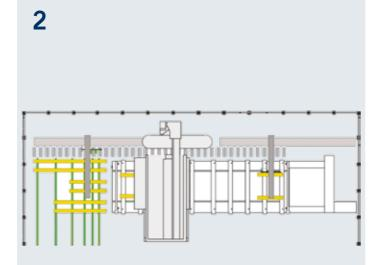
The handling units setting is managed by NC controlled axes. The clamping grippers are automatically positioned, according to the length and width of the work-pieces.



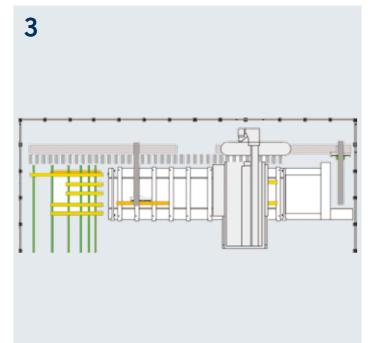
AUTOMATIC LOADING AND UNLOADING SYSTEM ACCORD WD



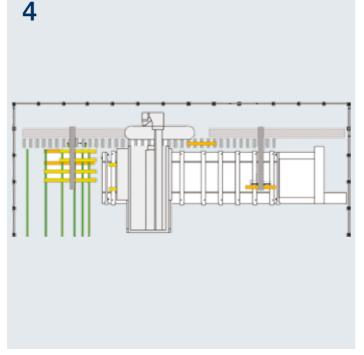
The left handling unit picks up the blanks elements from the loading table (upper deck) and deposits them on the left half-worktable.




While the machine executes the program on the left half-worktable, the right handling unit receives the next blanks elements from the rear roller conveyor and deposits them on the right half-worktable.



Once the program is finished, the left handling unit unloads all the finished elements from the left half-worktable and deposits them on the unloading table (lower deck).



The cycle is completed by unloading the elements from the right halfworktable, while the machine is already processing the next elements on the left half-worktable.



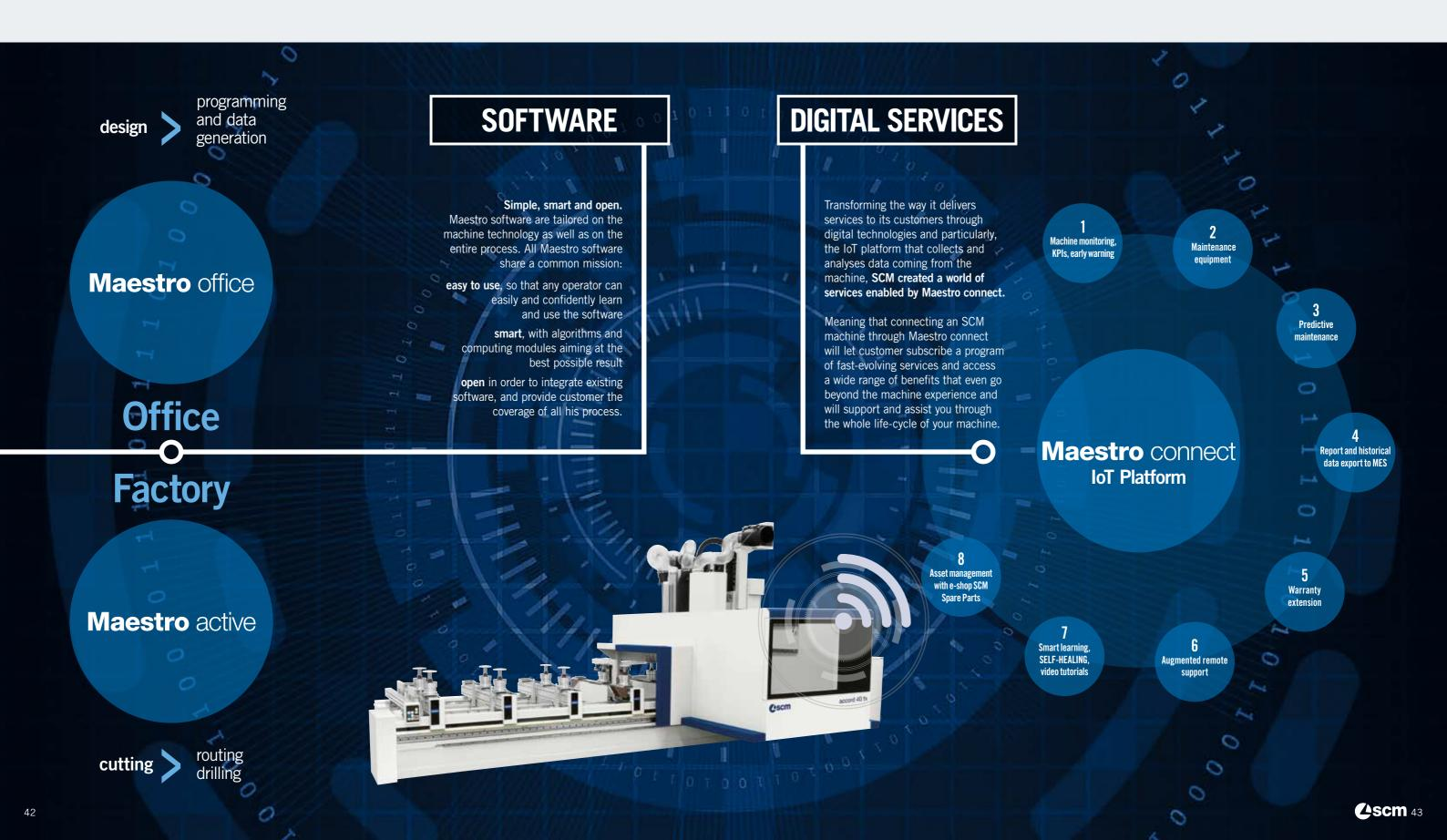


Maestro Digital Systems

SMART SOFTWARE AND DIGITAL SERVICES TO ENHANCE PRODUCTIVITY OF WOODWORKING AND FURNITURE INDUSTRIES.

SCM accompanies woodworking companies throughout their whole process combining machines with matching software solutions and digital services, with a constant strive to enhance company productivity.

The software solutions powered by SCM are developed to optimize machine usage as well as the entire process, providing integration with the different software existing in the company.



Maestro cnc

In the office, before the production, the design and programming system Maestro cnc ensures that routing, drilling or sawing can guickly and easily be programmed thanks to 3D graphics of work-pieces and machining and clamping aids as well as a smart App and macros library to program any machine operation with a mouse click. Another click away and CNC programs are automatically generated.

SOFTWARE

Maestro cnc

THE SOFTWARE THAT SIMPLIFY THE WORK

CAD/CAM programming software to design all the production processes. Developed in Windows® environment it ensures easy programming with an advanced, simple and intuitive sketching that features all the tools necessary to design the parts, their layout on the worktable, tools management and the relative machining operations. All the procedures are contained in a perfectly integrated and high performance software.

ADDITIONAL FUNCTIONS

 $\langle (\mathbf{O}) \rangle$

A

►____C

C

Maestro pro view - Unique 3D display

3D Simulator that allows users access to a three dimensional model of their machine in their office and view the operations that will be carried out during the production in advance on their PC.

Maestro 3d - Unique in the creation of 3D objects

Integrated module designed to program three dimensional objects on 5 axes machining centres.

Maestro apps - Unique know-how

Maestro apps is a library of programming functions that are always available and easy to use, developed by SCM for the production of parts for doors, windows, stairs, furniture and furnishings.

Maestro msl connector - Total integrability

Connector for third-parties with design software.

Maestro active cnc

Maestro active is the new operator interface software which has been unified across all SCM technologies. A single operator can easily and confidently run multiple machines due to controller and interface consistency: regardless the machine, Maestro active maintains the same *look&feel*, with many identical icons and navigation buttons, thus ensuring the same approach to interaction.

EASE OF USE

The new interface has been specifically designed and optimized for immediate use via touch screen. Graphics have been redesigned for simple and comfortable navigation, with tablet-like icons on touch screen controller.

"ZERO" ERRORS

Improved productivity thanks to integrated help and recovery procedures that reduce the possibility of error from the operator's side.

SOFTWARE

Maestro active cnc


A REVOLUTIONARY APPROACH TO INTERACT WITH YOUR **SCM MACHINE**

TOOLS? NO PROBLEM!

be executed









FULL CONTROL OF PRODUCTION PERFORMANCES

The creation of customizable reports by operator, shift, program, forecast period (and much more) allows to monitor, optimize and improve the production performance.

FULL MACHINE AWARENESS AND KNOWLEDGE MANAGEMENT SYSTEM

Maestro active allows to record the times related to set-up, maintenance, training and other events, tracing all the activities in a database. The operator's know-how is also stored and made available to other people inside the organization thanks to the possibility to comment and document all production events or notifications.

ORGANIZE YOUR PRODUCTION

Maestro active allows to create different users with different roles and authorizations (e.g.: operator. maintainer, administrator, ...). Any user can only execute the functions whose permissions have been assigned to him. It is also possible to define the work shifts on the machine and then detect activities, productivity and events that occurred in each shift.

TOTAL QUALITY OF THE FINISHED PRODUCT

With Maestro active the quality of the finished piece is no longer put at risk by worn tools. The new Maestro active Tool Life Determination system sends notification messages as the tool reaches its end of life and recommends its replacement at the most appropriate time.

Maestro active guides the operator during the tool change phase, taking into account the programs to



A WORLD OF SERVICES FOR GREATER **EFFICIENCY**

Maestro connect

CONNECT YOUR MACHINE AND GAIN ACCESS TO A WORLD OF SERVICES

Connecting your machine through IoT technology Maestro connect will let you subscribe a program of fast-evolving services. You will access a wide range of benefits that even go beyond the machine experience and will support and assist you through the whole life-cycle of your machine.

FASTER SERVICE INTERVENTION AND PROBLEM RESOLUTION

Maestro connect provides real time data and Health Records of the machine also to SCM Service, drastically reducing its troubleshooting time.

WORKING ALWAYS IN PERFECT CONDITIONS

Maestro connect can provide a full kit of sophisticated sensor devices to detect and warn the operator in case of alarming conditions of the machine.

DIGITAL SERVICES

SMART MAINTENANCE: DOWN TIME REDUCTION

Maestro connect reduces maintenance downtime thanks to:

• automatic maintenance notifications and scheduling, to prevent failures and work in the best conditions of use direct connection to SCM Service thanks to an automatic ticket opening function

SMART MACHINE: ANYTIME. ANYWHERE, AWARENESS

Connecting your SCM machine also means having your machine always at hand. Immediate instant notifications in case of alarms or downtimes allow customers to immediately take an action thus optimizing his productivity.

SMART MANAGEMENT: PRODUCTION PERFORMANCE OPTIMIZATION

Reports and KPIs allow further analysis thus increasing customer knowledge about his performance and results.

SMART PARTS: FAST PARTS REPLENISHMENT

Repairs are scheduled proactively since the system provides Spare Parts suggestions and a direct Integration with Smart Parts e-shop.

SMART LEARNING: EXECUTE WORK AND RECEIVE PROBLEM SOLVING SUPPORT

Maestro connect provides an intuitive problem solving management system to help the operator to self solve any issue.

SMARTECH: FASTER AUGMENTED SUPPORT

Maestro connect allows augmented reality support by means of Smartech: the head-wearable computers with wireless connectivity that will bring the interaction between customer and SCM service to a higher level.

SMART WARRANTY: YOUR MACHINE ALWAYS IN PERFECT CONDITIONS

Together with scheduled maintenance contracts, you can take care of your asset by doubling the warranty from 1 year to 2 years* for complete peace of mind! * please read the complete contract to understand terms and conditions.




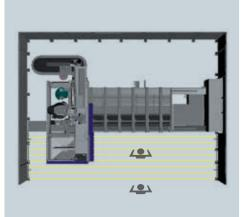


SAFETY SYSTEMS

CONFIGURATIONS

	ACCORD 25	ACCORD 40	ACCORD 42	ACCORD 50	ACCORD WD
PRISMA 5 axes machining head	\checkmark	\checkmark	\checkmark	\checkmark	\checkmark
TWIN machining head	-	-	\checkmark	-	-
3 axes machining head	\checkmark	\checkmark	\checkmark	-	-
BRC working unit	-	\checkmark	-	-	\checkmark
BRC-K working unit	\checkmark	-	-	-	-
Drilling unit	\checkmark	\checkmark	\checkmark	\checkmark	-
Deflector on electrospindle	\checkmark	\checkmark	\checkmark	\checkmark	\checkmark
MACH 5 tool change device	-	\checkmark	-	-	-
TRC 48 tool store	-	\checkmark	\checkmark	\checkmark	\checkmark
TRC 32 tool store	\checkmark	-	-	\checkmark	-
RAPID 24 tool store	\checkmark	\checkmark	-	\checkmark	-
RAPID 16 tool store	\checkmark	\checkmark	\checkmark	\checkmark	-
RAPID 12 ON-BOARD tool store	\checkmark	\checkmark	\checkmark	\checkmark	\checkmark
TR 12 tool store	\checkmark	\checkmark	-	\checkmark	\checkmark
Automatic loading and unloading system	-	-	-	-	\checkmark







The machining head cover is equipped with compact bumper protections, enabling the use of the entire work area, and the positioning of several pieces on the worktable all at the same time

PRO-SPEED

The safety system with horizontal photocells and bumper protections, combines total access to the worktable and maximum operator's safety during work-piece loading and unloading.

When machining, the top speed can be reached for higher productivity.

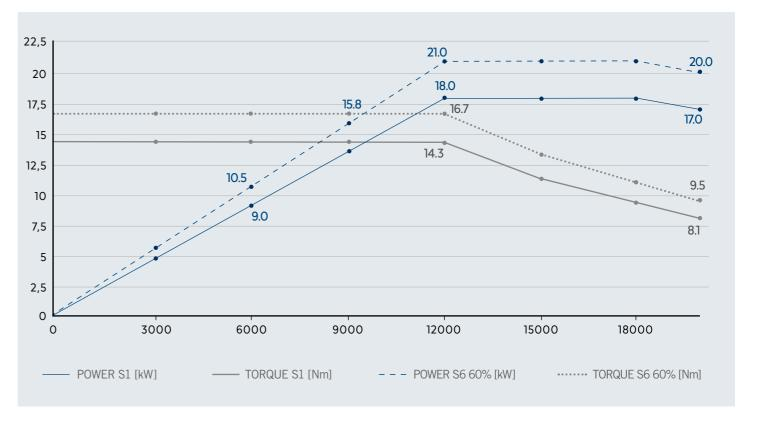
PRO-SPACE

Designed to minimise the machine footprint while guaranteeing maximum operator's safety thanks to the bumper protections installed on the mobile gantry structure. During machining, the speed is limited to max. 25 m/min.

ELECTROSPINDLES POWER

The wide range of electrospindles, designed and manufactured by SCM, develops an output of 21 kW and reaches maximum rotation speed of 24000 rpm.

Excellent performances for routing with heavy stock removal and profiling at high rotation speed.

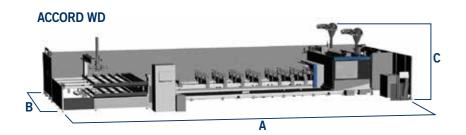


accord range numeric control machining centres



OVERALL DIMENSIONS AND LAYOUT BARS WORKTABLE

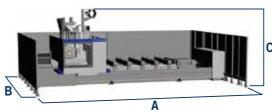
			PRO-SPEED	PRO-SPACE	
X-Y-Z WORKING AREA		A	В	В	С
ACCORD 25 FX					
3680 x 1380 x 250	mm	7550	5100	4240	2850
5020 x 1380 x 250	mm	8880	5100	4240	2850
6360 x 1380 x 250	mm	10220	5100	4240	2850
3680 x 1680 x 250	mm	7550	5500	4570	2850
5020 x 1680 x 250	mm	8880	5500	4570	2850
6360 x 1680 x 250	mm	10220	5500	4570	2850
ACCORD 40 FX					
3680 x 1680 x 350	mm	8520	5960	5250	3000
5020 x 1680 x 350	mm	9820	5960	5250	3000
6360 x 1680 x 350	mm	11250	5960	5250	3000
3680 x 1905 x 350	mm	8520	6355	5465	3000
5020 x 1905 x 350	mm	9820	6355	5465	3000
6360 x 1905 x 350	mm	11250	6355	5465	3000
ACCORD 42 FX					
5020 x 1680 x 350	mm	9930	6720	5760	3150
6360 x 1680 x 350	mm	11270	6720	5760	3150
5020 x 1905 x 350	mm	9930	6950	5990	3150
6360 x 1905 x 350	mm	11270	6950	5990	3150
ACCORD 50 FX					
3680 x 1680 x 500	mm	8440	5700	4670	3600
5020 x 1680 x 500	mm	9850	5700	4670	3600
6360 x 1680 x 500	mm	11130	5700	4670	3600
3680 x 1905 x 500	mm	8440	5940	4890	3600
5020 x 1905 x 500	mm	9850	5940	4890	3600
6360 x 1905 x 500	mm	11130	5940	4890	3600
ACCORD WD-A					
3680 x 1905 x 350	mm	11820	6550	-	3000
ACCORD WD-B					
6360 x 1905 x 350	mm	14590	6550	-	3000



OVERALL DIMENSIONS AND LAYOUT **I-FUNCTION** WORKTABI F

			PRO-SPEED	PRO-SPACE	
X-Y-Z WORKING AREA		A	В	В	С
ACCORD 25 FXM					
3650 x 1320 x 250	mm	7550	5100	4240	2850
4970 x 1320 x 250	mm	8880	5100	4240	2850
6170 x 1320 x 250	mm	10220	5100	4240	2850
3650 x 1600 x 250	mm	7550	5500	4570	2850
4970 x 1600 x 250	mm	8880	5500	4570	2850
6170 x 1600 x 250	mm	10220	5500	4570	2850
3650 x 2120 x 250	mm	7550	6100	5110	2850
4970 x 2120 x 250	mm	8880	6100	5110	2850
6170 x 2120 x 250	mm	10220	6100	5110	2850
ACCORD 40 FXM					
3650 x 1600 x 350	mm	8520	5960	5250	3000
4970 x 1600 x 350	mm	9820	5960	5250	3000
6170 x 1600 x 350	mm	11250	5960	5250	3000
3650 x 2120 x 350	mm	8520	6500	5650	3000
4970 x 2120 x 350	mm	9820	6500	5650	3000
6170 x 2120 x 350	mm	11250	6500	5650	3000
ACCORD 42 FXM					
4970 x 1600 x 350	mm	9930	6720	5760	3150
6170 x 1600 x 350	mm	11270	6720	5760	3150
4970 x 2120 x 350	mm	9930	7295	6335	3150
6170 x 2120 x 350	mm	11270	7295	6335	3150
ACCORD 50 FXM					
3650 x 1600 x 500	mm	8440	5700	4670	3600
4970 x 1600 x 500	mm	9850	5700	4670	3600
6170 x 1600 x 500	mm	11130	5700	4670	3600
3650 x 2120 x 500	mm	8440	6260	5100	3600
4970 x 2120 x 500	mm	9850	6260	5100	3600
6170 x 2120 x 500	mm	11130	6260	5100	3600

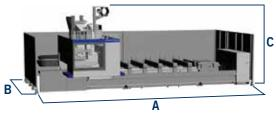
ACCORD FX/FXM PRO-SPEED







ACCORD FX/FXM PRO-SPACE





TECHNICAL DATA

		ACCORD 25	ACCORD 40	ACCORD 42	ACCORD 50	ACCORD WD
AXES						
X-Y-Z axes max. speed (PRO-SPEED version)	m/min	60-60-30	90-90-30	95-90-30	95-80-30	90-90-30
X-Y-Z axes max. speed (PRO-SPACE version)	m/min	25-60-30	25-90-30	25-90-30	25-80-30	_
Z axis work-piece passage (max.)	mm	250	350	350	500	350
MACHINING HEAD						
5 axes electrospindle motor power (max.)	kW	12	17	12	17	13
3/4 axes electrospindle motor power (max.)	kW	15	15	21	-	_
5 axes electrospindle rotation speed (max.)	rpm	24.000	24.000	24.000	24.000	18.000
3/4 axes electrospindle rotation speed (max.)	rpm	24.000	24.000	24.000	_	_
DRILLING UNIT						
Vertical and horizontal spindles (max.)	n.	30	30	26	26	_
Rotation speed	rpm	8.000	8.000	8.000	8.000	_
TOOL STORES						
Tool store on machining head	positions	12	12	12	12	12
Rear tool store	positions	32	48	48	48	48
Side tool store	positions	12	12	_	12	12
Front tool store	positions	_	_	16	_	_
INSTALLATION						
Exhaust air consumption	m³/h	4430	4430	4430	6370	4430



THE USE OF POWER ONLY WHEN IT IS REQUIRED

Sav€nergy allows making things operate only when they are really necessary. It means the machine automatically enters "stand-by" mode when there are no panels to be machined.

COMPANY WITH QUALITY SYSTEM CERTIFIED BY DNV GL = ISO 9001=

The technical data can vary according to the requested machine composition. In this catalogue, machines are shown with options. The company reserves the right to modify technical specifications without prior notice; the modifications do not influence the safety foreseen by the CE Norms.

Maximum noise levels measured according to the operating conditions established by EN 848-3:2012 Acoustic pressure in process (routing) 87 dbA (measured according to EN ISO 11202:2010, uncertainty K = 5 dB) Acoustic power in process (routing) 108 dbA (measured according to EN ISO 3746:2010, uncertainty K = 4 dB)

Even if there is a correlation between above mentioned "conventional" noise emission values and average levels of personal exposure over eight hours of operators, these last also depend on the real operating conditions, duration of exposure, acoustic conditions of the working environment and presence of further noise sources, this means the number of machines and other adjacent processes.



PROMPT AND EXPERT TECHNICAL SUPPORT THROUGH A NETWORK OF 1000 **TECHNICIANS AND AN INVENTORY** OF 36,000 SPARE PARTS.

HIGHLY SPECIALISED TECHNICIANS, EFFICIENT MANAGEMENT AND 6 SPARE PARTS BRANCHES AROUND THE WORLD GUARANTEE A CLOSE, SAFE AND EFFECTIVE TECHNICAL SUPPORT.

SERVICE

SCM provides a service that goes beyond the purchase, to guarantee the long term performance of your technological production system and peace of mind for your business.

A COMPLETE RANGE OF AFTER-SALES SERVICES

- installation and start-up of machines, cells, lines and systems
- tailored training programs
- telephone support to reduce times and costs when machines are not working
- preventive maintenance programs to guarantee long term performance
- complete renovation of machines and plants to renew the added value of the investments
- custom upgrading to update machines and plants and meet new production requirements

SPARE PARTS

SCM Group can count on 140 spare parts professionals worldwide to meet any request with real time shipments.



Our spare parts inventory, with a value of 12 million euros, covers every single machine SPARE PARTS GUARANTEED



We guarantee also hard to find parts, with 3,5 ion euros invested in "critical" spare parts

IMMEDIATE AVAILABILITY Over 90% of orders received are carried out the

he day thanks to the huge inventory available.



6 BRANCHES AROUND THE WORLD The spare parts service can count on worldwide support (Rimini, Singapore, Shenzhen, Moscow, Atlanta, São Bento do Sul



THE STRONGEST **WOOD TECHNOLOGIES ARE IN OUR DNA**

SCM. A HERITAGE OF SKILLS IN A UNIQUE BRAND

Over 65 years of success gives SCM the centre stage in woodworking technology. This heritage results from bringing together the best know-how in machining and systems for wood-based manufacturing. SCM is present all over the world, brought to you by the widest distribution network in the industry.

65 years history **3** main production sites in Italy

300.000 square metres of production space **17.000** machines manufactured per year 90% export

20 foreign branches

350 agents and dealers

500 support technicians

500 registered patents

In SCM's DNA also strength and solidity of a great Group. The SCM Group is a world leader, manufacturing industrial equipment and components for machining the widest range of materials.

SCM GROUP, A HIGHLY SKILLED TEAM EXPERT IN INDUSTRIAL MACHINES AND COMPONENTS

INDUSTRIAL MACHINERY

Stand-alone machines, integrated systems and services dedicated to processing a wide range of materials.

WOODWORKING TECHNOLOGIES

(Ascm

TECHNOLOGIES FOR PROCESSING COMPOSITE MATERIALS, ALUMINIU PLASTIC, GLASS, STONE, METAL

Cms

INDUSTRIAL COMPONENTS

Technological components for the Group's machines and systems, for those of third-parties and the machinery industry.

HITECO SPINDLES AND

ECHNOLOGICA COMPONENTS

(Les

FLECTRIC PANELS

Usteelmec

MFTAI WORK

(scmfonderie CAST IRON







SCM GROUP SPA via Casale 450 - 47826 Villa Verucchio, Rimini - Italy tel. +39 0541 674111 - fax +39 0541 674274 scm@scmgroup.com www.scmwood.com

